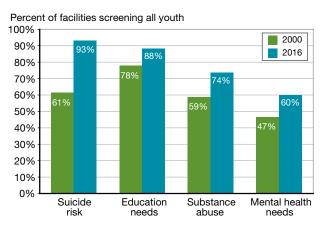


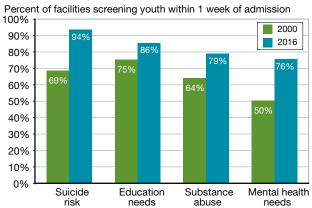
Service availability increased in juvenile residential placement facilities

Juvenile residential placement facilities are increasingly likely to screen for needs and provide special services

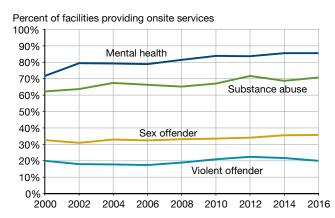
The percentage of facilities screening all youth for service needs has increased since 2000



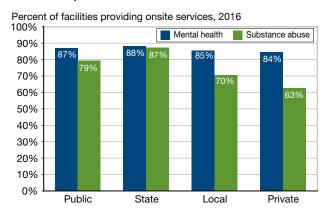
Facilities were more likely to screen youth for service needs within 1 week of admission in 2016 than in 2000



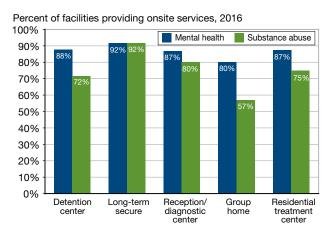
In general, the proportion of facilities offering onsite residential treatment services has increased since 2000



Among facilities that provided onsite services, 87% of public and 84% of private facilities offered mental health services



Of facilities providing onsite services, long-term secure facilities were more likely than other types to offer mental health and substance abuse services



Statistical Briefing Book ojjdp.gov/ojstatbb

Access more information on residential facilities and youth in placement

- Review FAQs about residential facility characteristics
- Analyze data with the Juvenile Residential Facility Census Databook

Note: This publication was prepared by Charles Puzzanchera and Sarah Hockenberry, National Center for Juvenile Justice, with funds provided by OJJDP through grant #2016-JF-FX-K001. May 2018.

Data source: Office of Juvenile Justice and Delinquency Prevention. *Juvenile Residential Facility Census* [machine-readable data files]. Washington, DC: U.S. Census Bureau (producer).